

ARTICLE

Received 9 Nov 2015 | Accepted 18 May 2016 | Published 15 Jun 2016

DOI: 10.1038/ncomms11973

OPEN

Dual mechanisms regulate ecosystem stability under decade-long warming and hay harvest

Zheng Shi^{1,*}, Xia Xu^{2,*}, Lara Souza^{1,3}, Kevin Wilcox¹, Lifen Jiang¹, Junyi Liang¹, Jianyang Xia^{4,5}, Pablo García-Palacios⁶ & Yiqi Luo^{1,7}

Past global change studies have identified changes in species diversity as a major mechanism regulating temporal stability of production, measured as the ratio of the mean to the standard deviation of community biomass. However, the dominant plant functional group can also strongly determine the temporal stability. Here, in a grassland ecosystem subject to 15 years of experimental warming and hay harvest, we reveal that warming increases while hay harvest decreases temporal stability. This corresponds with the biomass of the dominant C₄ functional group being higher under warming and lower under hay harvest. As a secondary mechanism, biodiversity also explains part of the variation in temporal stability of production. Structural equation modelling further shows that warming and hay harvest regulate temporal stability through influencing both temporal mean and variation of production. Our findings demonstrate the joint roles that dominant plant functional group and biodiversity play in regulating the temporal stability of an ecosystem under global change.

¹ Department of Microbiology and Plant Biology, University of Oklahoma, Norman, Oklahoma 73019, USA. ² Co-Innovation Center for Sustainable Forestry in Southern China, College of Biology and The Environment, Nanjing Forestry University, Nanjing 210037 China. ³ Oklahoma Biological Survey, University of Oklahoma, Norman, Oklahoma 73019, USA. ⁴ Tiantong National Forest Ecosystem Observation and Research Station, School of Ecological and Environmental Sciences, East China Normal University, Shanghai 200062, China. ⁵ Research Center for Global Change and Ecological Forecasting, East China Normal University, Shanghai 200062, China. ⁶ Área de Biodiversidad y Conservación, Departamento de Biología, Geología, Física y Química Inorgánica, Escuela Superior de Ciencias Experimentales y Tecnología, Universidad Rey Juan Carlos, C/Tulipán s/n, Móstoles 28933, Spain. ⁷ Center for Earth System Science, Tsinghua University, Beijing 100084 China. * These authors contributed equally to this work. Correspondence and requests for materials should be addressed to Z.S. (email: zheng.shi@ou.edu) or to Y.L. (email: yluo@ou.edu).

uman activities are driving global biodiversity loss at an unprecedented rate¹, causing potential declines in ecological functioning and associated ecosystem services. Theory predicts that the temporal stability of ecosystem production increases with biodiversity through a variety of mechanisms including overvielding, species asynchrony and portfolio effects^{2,3}. Further, a recent synthesis of 12 manipulative experiments showed the impacts of global change (that is, changes in plant diversity, nitrogen, carbon dioxide, fire, herbivory and water) on temporal stability of production through changes in species diversity⁴. Additional to biodiversity, the abundance of dominant plant functional groups can be altered under global change scenarios and has been proposed to regulate ecosystem function^{5,6} and temporal stability^{5,7,8}. However, to date, there is little experimental evidence in global change experiments to support the role of dominant plant functional group in regulating the temporal stability of production.

Results from global change experiments^{9,10}, long-term isotope data¹¹ and large-scale model predictions^{12,13} suggest that warming shifts functional group composition by strengthening C₄ species dominance over C₃ species in grassland ecosystems. Due to the inherent high water and nutrient use efficiency^{6,10,14}, C₄ species are expected to be more stable than C₃ species, especially in a highly variable climate. Therefore, global warming could stabilize the function of future grassland ecosystems through increased C₄ abundance. However, a shift in functional group composition under warming is often accompanied by other changes in plant community structure, which may compound or attenuate the effects of functional group shifts on ecosystem stability. For instance, experimental warming was reported to induce species loss^{15,16}, which is likely to decrease ecosystem production and temporal stability^{4,17}. Similar to warming, land management, such as hay harvest in Great Plains grasslands, can alter multiple attributes of plant communities¹⁸ and further affect ecosystem stability. For example, mowing or grazing often increases species richness by increasing light availability¹⁹⁻²¹ and suppressing growth of dominant species²². Plant communities with higher diversity are likely to be more productive and temporally stable^{23,24}. It is thus critical to understand how land management will mediate future climate's impact on grassland production and temporal stability.

Our ongoing, long-term, warming and clipping (mimicking hay harvest) experiment in a grassland ecosystem has addressed ecosystem-level responses of ecosystem C fluxes^{25,26} and stocks^{10,27}, as well as community-level responses of plant composition¹⁸. Here, we analysed long-term temporal stability of aboveground net primary production (ANPP) in response to warming and clipping over a 15-year period (2000–2014) and associated mechanisms. Annual precipitation within the study period covered the driest (515 mm) and wettest (1307 mm) year in the last 55 years, with an average of 874 mm (Supplementary

Table 1 Results of two-way ANOVA (F and P values) for responses of temporal stability of community, C_{4} , and C_{3} ANPP to warming, clipping and their interactions.									
	df	Stability ANPP		Stability C ₄ ANPP		Stability C ₃ ANPP			
		F	Р	F	Р	F	Р		
W	1, 5	20.79	0.006	0.64	0.46	0.05	0.82		
С	1, 10	79.10	< 0.0001	28.26	0.0003	4.21	0.07		
$W \times C$	1, 10	3.06	0.12	1.28	0.28	1.28	0.28		

ANPP, above ground net primary production; ANOVA, analysis of variance. Significant results (P < 0.05) are bolded. Figs 1a and 2). This strong variability in background climate provided us with a unique opportunity to investigate the temporal stability of production under warming and clipping emulating hay harvest. Annual mean air temperature spanned ca. $3 \,^{\circ}C$ difference from 15.1 to 17.7 °C, with a mean of 16.1 °C. Across the 15 years, experimental warming elevated soil temperature by 1.3 °C on average in the unclipped plots and 2.2 °C on average in the clipped plots (Supplementary Fig. 1b). Clipping increased soil temperature by 0.5 and 1.3 °C in control and warmed plots, respectively. Warming decreased soil water content by 1.5% on average across the 15 years and clipping decreased soil water content by 0.6% on average (Supplementary Fig. 1c). Warming did not interact with clipping to impact soil water content (Supplementary Table 1).

Previous studies in this experimental site reported that warming enhanced ANPP, while clipping suppressed ANPP mainly through impacts on C_4 plant functional group production^{10,27}. We first hypothesized that temporal stability of C_4 production would be greater than that of C_3 production, regardless of experimental treatments. Accordingly, we further hypothesized that due to their opposing impacts on C_4 plant production, warming would enhance the temporal stability of ANPP, while clipping would decrease the temporal stability.

Results

Treatment effects on ANPP and its temporal stability. During the 15-year period, ANPP showed strong interannual variability with a threefold difference among years (Supplementary Fig. 3). First of all, warming and clipping did not interact to affect total ANPP, C₃ or C₄ ANPP (Supplementary Table 1) and their temporal stability (Table 1). Warming was a strong stabilizing force and enhanced ANPP and its temporal stability through promoting C₄ plant production. ANPP and C₄ ANPP were 24.9% and 30.6% greater in the warmed plots than in the unwarmed plots, respectively, over the 15 years (Fig. 1a). In contrast, ANPP and C₄ ANPP were 11.5% and 18.3% lower in the clipped plots than in the unclipped plots, respectively (Fig. 1a). Contrary to our treatment effects on C₄ ANPP, neither warming nor clipping had significant impacts on C_3 ANPP (Fig. 1a). Our findings are consistent with model predictions^{12,13} and other climate change experiments from a desert steppe²⁸ and a mixed-grass prairie^{9,29}, where C₄ plant production responded positively to experimental warming and C₃ production remained unresponsive. Clipping has also been found to decrease ecosystem production by inhibiting dominant C₄ grasses²².

As expected, the temporal stability in C4 ANPP was greater than C₃ ANPP (paired *t*-test; df = 23; t = -3.26; P = 0.003) on average 18.3% across all treatments with marginal significance (paired *t*-test; P < 0.1) in the unwarmed (paired *t*-test; P = 0.08) and clipped treatments (paired t-test; P = 0.07) (Fig. 1b), primarily because C₄ species had greater production due possibly to the inherent higher water and nitrogen use efficiency^{6,10,14}. Due to opposing effects of warming and clipping on C₄ ANPP, warming enhanced the temporal stability of ANPP by 17.8%, whereas clipping decreased it by 20.4% (Table 1; Fig. 1b). The temporal stability of C4 and C3 ANPP did not differ between warmed and unwarmed plots (Table 1; Fig. 1b); however, clipping reduced the stability of C4 ANPP possibly because clipping increased species richness but reduced community evenness (Supplementary Table 1) with increase in relative abundance of one dominant species and decrease in relative abundance of two subdominant species.

Relationships between plant community and temporal stability. Multiple linear regression (MLR) analysis revealed positive

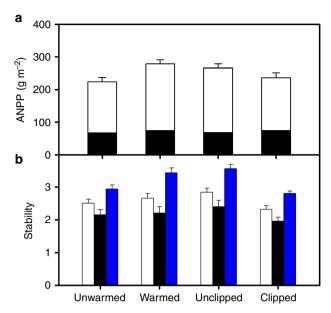


Figure 1 | Treatment effects on ANPP and its temporal stability. Effects of warming and clipping on (**a**) mean annual C_4 ANPP (white bar), C_3 ANPP (black bar) and community ANPP, and (**b**) temporal stability of C_4 ANPP (white bar), C_3 ANPP (black bar) and community ANPP (blue bar) within 2000-2014. Warming and clipping had opposing effects on ANPP through affecting C_4 ANPP (**a**). Temporal stability of C_4 ANPP was consistently greater than that of C_3 ANPP across all the treatments (n=12; unwarmed: t = -1.86, P = 0.08; warmed: t = -2.74, P = 0.02; unclipped: t = -2.60, P = 0.02; clipped: t = -1.88, P = 0.07); warming therefore increased but clipping decreased the temporal stability of ANPP (**b**). Error bars represent s.e. across replicates (n = 12).

Table 2 | Results of stepwise multiple linear regression for the effects of abiotic factors (soil temperature (ST) and soil water content (SWC)) and biotic factors (C_4 ANPP and biodiversity) on the temporal stability of ANPP.

	Estimates	t value	P-value	Partial R ²
C ₄ ANPP	0.003	4.988	0.000	0.38
Biodiversity	0.049	2.910	0.008	0.18
Intercept	0.689	7.280	0.000	_

ST and SWC were excluded by the stepwise multiple linear regression. Here the biodiversity was the first component of a principal component analysis with richness, evenness and diversity (Supplementary Fig. 4).

df = 2, 21; F value = 13.38; P < 0.001; R² = 0.56

association between temporal stability of ANPP and mean annual C_4 production (Table 2; Fig. 2a). This finding underlines the importance of plant functional group in addition to biodiversity in determining the temporal stability of production. These results are in line with field experiments, paleoecological and isotopic evidence supporting that C_4 species are considered well adapted to a warmed climatic condition^{11,30,31}. Besides C_4 production, biodiversity as a secondary mechanism also significantly explained part of the variation in the temporal stability of ANPP (Table 2; Fig. 2b). Here the biodiversity variable is the first component (PC1) of a principal component analysis (PCA) with species richness, evenness and Shannon–Wiener diversity. This biodiversity mechanism was more contributed by community evenness and diversity, and less by species richness (Supplementary Fig. 4). Overall, C_4 ANPP explained 38% of the

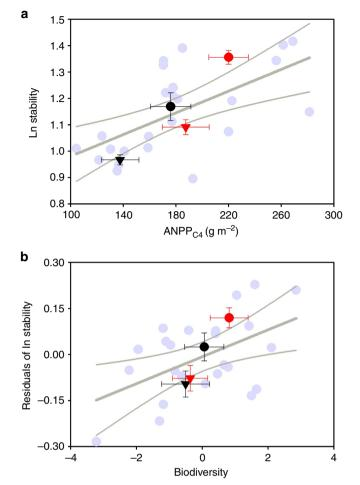


Figure 2 | Relationships between plant community and the temporal stability of ANPP. The relationship between mean annual C₄ ANPP (a) and biodiversity (b), and the temporal stability of ANPP within 2000-2014. The temporal stability is positively dependent on mean annual C₄ ANPP $(F_{1, 22} = 13.7, P = 0.001)$ and the residuals of the stability after controlling for C₄ ANPP effect is positively associated with biodiversity ($F_{1, 22} = 7.83$, P = 0.01). Both factors together explained 56% variations in the temporal stability. Grey circles represent values in each of the experimental plots. The black symbols are the mean values with s.e.'s across replicates (n=6)for plots under ambient temperature and the red symbols are the mean values with s.e.'s across replicates (n = 6) from warmed plots; the triangles are the mean values with s.e.'s across replicates (n = 6) from clipped plots and the black and red circles are the mean values with s.e.'s across replicates (n = 6) from unclipped plots. Grey line shows linear fit with 95% confidence interval. Here the biodiversity was the first component of a principal component analysis with richness, evenness and diversity (Supplementary Fig. 4).

variation in temporal stability, and PC1 (the combination of increased Shannon–Wiener diversity and evenness and lower richness) explained an additional 18%, suggesting that, across the warming and clipping treatments, the mean abundance of C_4 was the strongest predictor. Positive relationships between species richness and ecosystem function and stability are often reported in studies, yet many of these studies were conducted in assembled grasslands with direct manipulation in species richness³². In natural grasslands, however, different forms of diversity–function–stability relationships are typically reported³³, indicating the greater complexity of real-world ecosystems (but see ref. 23 for positive relationship between species richness and the temporal stability in natural grasslands).

(temporal mean of ANPP and temporal s.d. of ANPP), as derived from the structural equation model of Fig. 3.								
Stability components	Treatment	Total effect	Direct effect	Indirect effect	% Indirect effect modulated by C ₄ ANPP	% Indirect effect modulated by biodiversity		
ANPP	Warming	0.50	0	0.50	92.8	7.2		
	Clipping	- 0.42	0	- 0.42	82.8	17.2		
s.d.	Warming	0.12	- 0.26	0.38	92.2	7.8		
	Clipping	0.01	0.33	- 0.32	81.6	18.4		

Table 3 | Standardized total, direct, and indirect effects of warming and clipping on the two components of the temporal stability

ANPP, aboveground net primary production.

The percentage of the treatment indirect effects modulated by biodiversity and C4 ANPP separately, are also shown. All paths with coefficients < 0.10 and P > 0.05 (for example, warming and clipping --ANPP) were removed from the model to increase the degrees of freedom, and thus treatments only affected ANPP via indirect effects. Here the biodiversity was the first component of a principal component analysis with richness, evenness and diversity (Supplementary Fig. 4).

Direct and indirect treatment effects on temporal stability. The structural equation modelling (SEM) showed that warming and clipping had no direct effects on mean annual ANPP (SEM; path coefficients < 0.10 and P > 0.05), but they had indirect effects via C₄ ANPP and biodiversity (Table 3; Fig. 3). Warming increased C_4 ANPP and biodiversity (SEM; path coefficient >0.1, but P > 0.05), which in turn increased mean annual ANPP (Fig. 3). Thus, the total effects of warming on mean annual ANPP were positive (0.50). Clipping reduced C₄ ANPP and biodiversity (SEM; path coefficient >0.1, but P>0.05), which in turn increased mean annual ANPP. Thus, the total effects of clipping on mean annual ANPP were negative (-0.42). Warming reduced, whereas clipping increased standard deviation (s.d.) of ANPP via direct effects (Fig. 3). Interestingly, indirect treatment effects on s.d. via changes in C4 ANPP and biodiversity counteracted such direct effects (Table 3). As C4 ANPP and biodiversity increased s.d., the negative effects of warming were cancelled, and the total effects were positive (0.12). The negative relationship between clipping and plant community reduced the total effects on s.d. to almost neutral (0.01).

The total treatment effects on mean annual ANPP, positive for warming and negative for clipping, were larger in magnitude than the total effects on s.d., due to the counteracting role of indirect effects mediated by plant community (Table 3). Thus, warming and clipping mainly affected the temporal stability of ANPP (ratio of temporal mean ANPP to s.d.) via changes in mean annual ANPP and not in s.d. When evaluated together, these results suggest that the overall effects of warming on the temporal stability of ANPP is positive, whereas the overall effect of clipping is negative, supporting our results from Fig. 1b. The SEM also confirmed the role of C4 ANPP modulating warming and clipping effects on the temporal stability of ANPP. On the other hand, biodiversity emerged as a secondary mechanism modulating treatment effects, especially clipping (Table 3). Our results showed novel dual mechanisms regulating the temporal stability of ANPP under decade-long warming and hay harvest, but future research is needed to explicitly test our findings by larger experiments jointly manipulating global change drivers and plant community attributes.

The regulatory role of biodiversity change by global change drivers on temporal stability has been reported in several grassland ecosystems^{4,29}. In particular, our finding is highly comparable to a long-term global change study in which elevated CO₂ enhanced the temporal stability through increasing the evenness and diversity of the plant community by suppressing dominant species in a mix-grass prairie²⁹. Furthermore, direct manipulation of community evenness and diversity also demonstrated that higher biodiversity lead to greater temporal stability^{34,35}. The role of both plant functional group and biodiversity in determining the effects of warming and land management on ecosystem temporal stability again highlights the

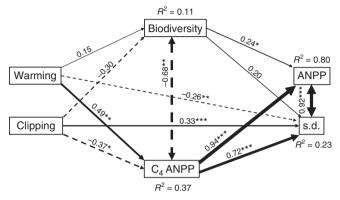


Figure 3 | Direct and indirect treatment effects on the two stability components. Structural equation model depicting the direct and indirect effects of warming, clipping, biodiversity and C₄ ANPP on the two components of the temporal stability (temporal mean of ANPP and temporal s.d. of ANPP). Boxes indicate measured variables entered in the model. Numbers adjacent to arrows are standardized path coefficients, analogous to partial regression weights and indicative of the effect size of the relationship. Continuous and dashed arrows indicate positive and negative relationships, respectively. Single-headed arrows represent causal relationships, and double-headed arrows represent covarying variables. The path widths are scaled proportionally to the path coefficients. As in other linear models, R² indicates the proportion of variance explained. The SEM used satisfactorily fitted our data, as suggested by results of goodness-of-fit tests ($\chi^2 = 3.554$, P = 0.314; NFI = 0.971; RMSEA = 0.090, P = 0.339; ref. 37). To increase the degrees of freedom, paths from warming and clipping to ANPP were removed from the model, as their path coefficients were very small (<0.10) and not significant (P>0.05). ***P<0.001; **P<0.01; *P < 0.05. S.d. was natural-logged to increase linearity with predictors. Here the biodiversity was the first component of a principal component analysis with richness, evenness and diversity (Supplementary Fig. 4).

complex nature of stability, the controls of which are the basis of a long-standing debate in ecology.

Discussion

Our study reported, for the first time, dual mechanisms regulating the temporal stability of production under global change. Climate- and land management-induced changes in dominant plant functional group deserve great attention alongside with biodiversity when managing communities for the maintenance and temporal stability of ecosystem function. In particular, C₄ species have been predicted to dominate many grassland ecosystems at the expense of C₃ species in future climatic scenarios^{12,13}. Therefore, grassland ecosystem stability may be strengthened in the future, providing greater forage or feedstock provision and predictability of important ecosystem function

such as carbon cycling or sequestration. However, alterations in biodiversity should also be considered as it may mediate the strength of temporal stability responding to global change. Anthropogenic perturbations, especially those that can adversely affect biodiversity, may attenuate and even override increases in temporal stability caused by dominant plant functional group change. In addition, climate change will likely be multi-faceted, and these simultaneous changes have the potential to interact, causing novel states of ecosystem functioning and stability. Opposite to warming effect, management practice of having emulated by clipping in this study had negative impact on dominant functional group abundance and biodiversity and led to low temporal stability of production, which is likely to cause deterioration in ecosystem services provided by grasslands. Overall, these findings demonstrate the roles of different attributes of a plant community in regulating temporal stability of an ecosystem in the face of various global changes.

Methods

Study site and design. The warming and clipping (mimicking hay harvest) experiment has been conducted on the Kessler Atmospheric and Ecological Field Station (KAEFS) of the University of Oklahoma (34° 58' 54'' N and 97° 31' 14'' W) in the Southern Great Plains of USA. The grassland was dominated by the C₄ grasses (*Schizachyrium scoparium* and *Sorghastrum nutans*) and the C₃ forbs (*Ambrosia psilostachya, Solidago nemoralis* and *Solidago rigida*). The experiment has four treatments: unclipping and control (ambient) temperature (UC), unclipping and warming (UW), clipping and control temperature (CC), and clipping and warming (CW) with warming as the main factor and clipping nested within warming treatment in a paired factorial split-plot design. Six pairs of plots of 2×2 m were subjected to continuous warming using infrared heaters versus the control with ambient temperature since November 1999. Each 2×2 -m plot is divided into four 1×1 -m subplots. Plants in two diagonal subplots are clipped at a height of 10 cm above the ground once a year in August to mimic hay harvest, while the other two subplots are unclipped. For more details, see ref. 27.

Aboveground primary production. The ANPP was estimated once a year at peak biomass, usually in August. We chose this time to obtain the most accurate estimates of production. ANPP was estimated using the pin-contact method. A 0.5-m tall frame holding 10 pins at a 60° angle was placed in each subplot four times (once in each of the four cardinal directions). Pins could be pulled up to give data up to 1 m above the soil surface. Every time a piece of plant material hit a pin it was counted as one hit of either C3 or C4 species. The contact numbers were then used to estimate aboveground biomass using calibration equations derived from 10 calibration plots for C₃ and C₄ species, which were randomly selected each season and year and located at least 5 m away from the experimental plots. Biomass in the calibration plots was clipped to the ground surface. Clipped plant material was oven-dried and then correlated with the total contact number for C3 and C4 species. A linear regression between contact number and biomass was used to derive the calibration equation. R^2 of these biomass-contact equations varied from 0.5 to 0.95 depending on treatment and year and averaged 0.72 over all treatments. These equations were then used to estimate the biomass of C₃ and C₄ species in the experimental subplots. More details are described in ref. 27.

Community structure and temporal stability of ANPP. Species richness (*S*) was calculated as the total number of plant species in the two subplots. Relative abundance of each species is calculated as the ratio between hits for the given species and total hits for all the species in the two subplots. We calculated the Shannon–Wiener diversity index (H') as $H' = -\Sigma p_i \times \ln (p_i)$, where p_i is the relative abundance of species *i*, and evenness (*E*) as $E = H'/\ln(S)$.

Temporal stability of total ANPP, C_4 and C_3 were calculated as the ratio between mean annual ANPP and its s.d. over time.

Statistical analysis. We performed a two-way analysis of variance (ANOVA) to examine the main and interactive effects on temporal stability of ANPP (total, C_3 and C_4), with warming (main plot) and clipping (subplot) as main effects, and plot pair as a random effect. Temporal stability was natural logged to ensure normality and homogeneity. We used repeated-measures ANOVA to examine the main and interactive effects on soil temperature, soil water content, species richness, diversity, and evenness and ANPP (total, C_3 and C_4), with warming (main plot) and clipping (subplot) as main effects, year as the repeated factor and plot pair as a random effect. A paired *t*-test was applied to compare the temporal stability of production between C_3 and C_4 plant functional group under each treatment.

We used stepwise MLR in PROC REG of SAS for model selection to investigate the effects of abiotic (soil temperature and soil water content) and biotic (C_4 ANPP, species richness, evenness and Shannon–Wiener diversity) factors on the temporal

stability of ANPP. We specified $\alpha = 0.05$ as the significance cutoff for the variables to enter the regression model and $\alpha = 0.1$ as the cutoff for the variables to stay in the model. To avoid redundancy among highly correlated variables, we conducted a PCA with species richness, evenness and Shannon–Wiener diversity. Only the first component of the PCA (hereafter called 'biodiversity') was retained as the biodiversity proxy for the stepwise MLR because it has an eigenvalue (2.25) > 1 and accounted for 75% variation in the data (Supplementary Fig. 4). Evenness contributed the largest loading (0.66) to the biodiversity proxy, followed by diversity (0.59) and species richness (-0.46). All statistical analyses were conducted in SAS v.8.1 (SAS Institute Inc., Cary, NC, USA).

To investigate whether warming and clipping affect the temporal stability of ANPP through changes in C4 ANPP and biodiversity, we used structural equation modelling (SEM). Following current concepts of the temporal stability, and results from ANOVA and MLR, we proposed an a priori model of hypothesized relationships within a path diagram (Supplementary Fig. 5), allowing a causal interpretation of the model outputs³⁶. Specifically, we constructed *a priori* conceptual structural equation model depicting the direct and indirect effects of warming, clipping, plant community diversity and C4 ANPP on the two components of the temporal stability of ANPP (temporal mean ANPP and temporal s.d. of ANPP) (Supplementary Fig. 5). 'Warming' and 'clipping' were represented as binary variables coding for control temperature and warming levels, and unclipping and clipping levels, respectively. Categorical exogenous variables are compatible with structural equation models because distributional assumptions do not apply to them³⁶. To increase the degrees of freedom, any path with a coefficient <0.10 was removed from the model when not significant (for example, 'warming' to 'C4 ANPP' and 'clipping' to 'C4 ANPP'). Path coefficients were obtained using the maximum likelihood estimation technique. S.d. was natural log-transformed to increase linearity with predictors. We used the traditional χ^2 goodness-of-fit test, but because of its sensitivity to sample size, the NFI and RMSEA indices were also considered³⁶ and checked according to ref. 37.

We focused on the two components of the temporal stability of ANPP (temporal mean and s.d. of ANPP) as our two response variables, to disentangle whether warming and clipping influenced temporal stability via changes in temporal mean and/or temporal variation. Considering our low sample size (24 plots), we excluded soil temperature and soil water content from the model, as they were not selected by the stepwise MLR. The first component of the community structure PCA was used as the biodiversity proxy. As the total treatment effects are the sum of direct plus indirect effects³⁶, the percentage of the total effects indirectly modulated by C₄ ANPP and biodiversity can be calculated. We also calculated the percentage of the treatment indirect effects modulated by biodiversity and C₄ ANPP separately. The PCA was performed using JMP 10.0 (SAS Institute Inc.) and the SEM analyses were performed with AMOS 22.0 (Amos Development Co., Armonk, NY, USA).

Data availability. All data are available from http://ecolab.ou.edu/download/ Shi_MS_Under_Review.php

References

- Butchart, S. H. M. *et al.* Global biodiversity: indicators of recent declines. *Science* 328, 1164–1168 (2010).
- Loreau, M. & d. Mazancourt, C. Species synchrony and its drivers: neutral and nonneutral community dynamics in fluctuating environments. *Am. Nat.* 172, E48–E66 (2008).
- Clarence, L. L. & David, T. Biodiversity, stability, and productivity in competitive communities. *Am.Nat.* 156, 534–552 (2000).
- Hautier, Y., Tilman, D., Isbell, F., Seabloom, E. W., Borer, E. T. & Reich, P. B. Anthropogenic environmental changes affect ecosystem stability via biodiversity. *Science* 348, 336–340 (2015).
- Balvanera, P. *et al.* Quantifying the evidence for biodiversity effects on ecosystem functioning and services. *Ecol. Lett.* 9, 1146–1156 (2006).
- Tilman, D., Knops, J., Wedin, D., Reich, P., Ritchie, M. & Siemann, E. The influence of functional diversity and composition on ecosystem processes. *Science* 277, 1300–1302 (1997).
- Gherardi, L. A. & Sala, O. E. Enhanced interannual precipitation variability increases plant functional diversity that in turn ameliorates negative impact on productivity. *Ecol. Lett.* 18, 1293–1300 (2015).
- Polley, H. W., Isbell, F. I. & Wilsey, B. J. Plant functional traits improve diversity-based predictions of temporal stability of grassland productivity. *Oikos* 122, 1275–1282 (2013).
- 9. Morgan, J. A. *et al.* C-4 grasses prosper as carbon dioxide eliminates desiccation in warmed semi-arid grassland. *Nature* **476**, 202–205 (2011).
- Niu, S. L., Sherry, R. A., Zhou, X. H., Wan, S. Q. & Luo, Y. Q. Nitrogen regulation of the climate-carbon feedback: evidence from a long-term global change experiment. *Ecology* **91**, 3261–3273 (2010).
- Von Fischer, J. C., Tieszen, L. L. & Schimel, D. S. Climate controls on C3 versus C4 productivity in North American grasslands from carbon isotope composition of soil organic matter. *Glob. Change Biol.* 14, 1141–1155 (2008).

ARTICLE

- Cramer, W. *et al.* Global response of terrestrial ecosystem structure and function to CO2 and climate change: results from six dynamic global vegetation models. *Glob. Change Biol.* 7, 357–373 (2001).
- Epstein, H. E., Gill, R. A., Paruelo, J. M., Lauenroth, W. K., Jia, G. J. & Burke, I. C. The relative abundance of three plant functional types in temperate grasslands and shrublands of North and South America: effects of projected climate change. *J. Biogeogr.* 29, 875–888 (2002).
- Way, D. A., Katul, G. G., Manzoni, S. & Vico, G. Increasing water use efficiency along the C3 to C4 evolutionary pathway: a stomatal optimization perspective. *J. Exp. Bot.* 13, 3683–3693 (2014).
- Gedan, K. B. & Bertness, M. D. Experimental warming causes rapid loss of plant diversity in New England salt marshes. *Ecol. Lett.* 12, 842–848 (2009).
- Klein, J. A., Harte, J. & Zhao, X. Q. Experimental warming causes large and rapid species loss, dampened by simulated grazing, on the Tibetan Plateau. *Ecol. Lett.* 7, 1170–1179 (2004).
- Cardinale, B. J. *et al.* Biodiversity simultaneously enhances the production and stability of community biomass, but the effects are independent. *Ecology* 94, 1697–1707 (2013).
- Shi, Z. *et al.* Evidence for long-term shift in plant community composition under decadal experimental warming. *J. Ecol.* **103**, 1131–1140 (2015).
- Collins, S. L., Knapp, A. K., Briggs, J. M., Blair, J. M. & Steinauer, E. M. Modulation of diversity by grazing and mowing in native tallgrass prairie. *Science* 280, 745–747 (1998).
- 20. Yang, H. J., Jiang, L., Li, L. H., Li, A., Wu, M. Y. & Wan, S. Q. Diversitydependent stability under mowing and nutrient addition: evidence from a 7-year grassland experiment. *Ecol. Lett.* **15**, 619–626 (2012).
- Borer, E. T. et al. Herbivores and nutrients control grassland plant diversity via light limitation. Nature 508, 517–520 (2014).
- Koerner, S. E. & Collins, S. L. Interactive effects of grazing, drought, and fire on grassland plant communities in North America and South Africa. *Ecology* 95, 98–109 (2014).
- 23. Hautier, Y. et al. Eutrophication weakens stabilizing effects of diversity in natural grasslands. Nature 508, 521–525 (2014).
- Tilman, D., Reich, P. B. & Knops, J. M. H. Biodiversity and ecosystem stability in a decade-long grassland experiment. *Nature* 441, 629–632 (2006).
- Luo, Y. Q., Wan, S. Q., Hui, D. F. & Wallace, L. L. Acclimatization of soil respiration to warming in a tall grass prairie. *Nature* 413, 622–625 (2001).
- Xu, X., Shi, Z., Li, D., Zhou, X., Sherry, R. A. & Luo, Y. Plant community structure regulates responses of prairie soil respiration to decadal experimental warming. *Glob. Change Biol.* 21, 3846–3853 (2015).
- Luo, Y. Q., Sherry, R., Zhou, X. H. & Wan, S. Q. Terrestrial carbon-cycle feedback to climate warming: experimental evidence on plant regulation and impacts of biofuel feedstock harvest. *GCB Bioenergy* 1, 62–74 (2009).
- Hou, Y. H., Zhou, G. S., Xu, Z. Z., Liu, T. & Zhang, X. S. Interactive effects of warming and increased precipitation on community structure and composition in an annual forb dominated desert steppe. *PLoS ONE* 8, e70114 (2013).
- Zelikova, T. J. *et al.* Long-term exposure to elevated CO2 enhances plant community stability by suppressing dominant plant species in a mixed-grass prairie. *Proc. Natl Acad. Sci. USA* 111, 15456–15461 (2014).
- Christie, E. K. & Delting, J. K. Analysis of interferences between C(3) and C(4) grasses in relation to temperature and soil nitrogen supply. *Ecology* 63, 1277–1284 (1982).

- Ehleringer, J. R., Cerling, T. E. & Helliker, B. R. C4 photosynthesis, atmospheric CO2, and climate. *Oecologia* 112, 285–299 (1997).
- Isbell, F. *et al.* Biodiversity increases the resistance of ecosystem productivity to climate extremes. *Nature* 526, 574–577 (2015).
- Jiang, L., Wan, S. & Li, L. Species diversity and productivity: why do results of diversity-manipulation experiments differ from natural patterns? *J. Ecol.* 97, 603–608 (2009).
- Wilsey, B. J. & Potvin, C. Biodiversity and ecosystem functioning: importance of species evenness in an old field. *Ecology* 81, 887–892 (2000).
- Hillebrand, H., Bennett, D. M. & Cadotte, M. W. Consequences of dominance: a review of evenness effects on local and regional ecosystem processes. *Ecology* 89, 1510–1520 (2008).
- Grace, J. B. Structural Equation Modeling and Natural Systems (Cambridge Univ. Press, 2006).
- Schermelleh-Engel, K., Moosbrugger, H. & Müller, H. Evaluating the fit of structural equation models: tests of significance and descriptive goodness-of-fit measures. *Methods Psychol. Res.* 8, 23–74 (2003).

Acknowledgements

We thank many lab members for their help with field work. This study is financially supported by National Science Foundation under grants DEB 0078325, DEB 0743778 and OIA-1301789. X.X. is funded through the Priority Academic Program Development of Jiangsu Higher Education Institutions and the Jiangsu Specially-Appointed Professors Program.

Author contributions

Y.L. designed the experiment. Z.S. and X.X. analysed the data and Z.S. wrote the first draft. P.G.-P. contributed to the SEM analysis. All authors contributed extensively to the ideas, writing and discussions.

Additional information

Supplementary Information accompanies this paper at http://www.nature.com/ naturecommunications

Competing financial interests: The authors declare no competing financial interests.

Reprints and permission information is available online at http://npg.nature.com/ reprintsandpermissions/

How to cite this article: Shi, Z. et al. Dual mechanisms regulate ecosystem stability under decade-long warming and hay harvest. *Nat. Commun.* 7:11973 doi: 10.1038/ncomms11973 (2016).

This work is licensed under a Creative Commons Attribution 4.0 International License. The images or other third party material in this article are included in the article's Creative Commons license, unless indicated otherwise in the credit line; if the material is not included under the Creative Commons license, users will need to obtain permission from the license holder to reproduce the material. To view a copy of this license, visit http://creativecommons.org/licenses/by/4.0/